5 Channel RGB+CCT LED RF Controller

Model No.: A-V5

 $5\ Channels/Step-less\ dimming/Wireless\ remote\ control/Push\ Dim/Auto-transmitting/Synchronize$



Features

FC C CE RoHS emc RED

- Match with RF 2.4G single zone or multiple zone RGB+CCT remote control.
- One RF controller accept up to 10 remote control.
- 4096 levels 0-100% dimming smoothly without any flash.
- Built in 10 dynamic mode, include jump or gradual change style.
- Autotransmitting function: Controller automatically transmit signal to another controller with 30m control distance.

Dimmina data

Gross weight

- Synchronize on multiple number of controllers.
- Light on/off fade time 3s selectable.
- Connect with external push switch to achieve on/off and 0-100% dimming function.

Technical Parameters

Input and Output		
Input voltage	12-24VDC	
Input current	25.5A	
Output voltage	5 x (12-24)VDC	
Output current	5CH,5A/CH	
Output power	5 x (60-120)W	
Output type	Constant voltage	

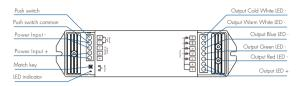
Environment		
Operation temperature	Ta: -30°C ~ +55°C	
Case temperature (Max.)	Tc:+85°C	
IP rating	IP20	

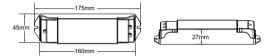
warranty and Protection		
Warranty	5 years	
Protection	Reverse polarity Short circuit	

Dillilling data	
Input signal	RF 2.4GHz + Push Dim
Control distance	30m(Barrier-free space)
Dimming gray scale	4096 (2^12) levels
Dimming range	0 - 100%
Dimming curve	Logarithmic
PWM Frequency	1000Hz (default)
Safety and EMC	
EMC standard (EMC)	ETSI EN 301 489-1 V2.2.3 ETSI EN 301 489-17 V3.2.4
Safety standard(LVD)	EN 62368-1:2020+A11:2020
Radio Equipment(RED)	ETSI EN 300 328 V2.2.2
Certification	CE,EMC,LVD,RED
Weight	
Net weight	0.116kg

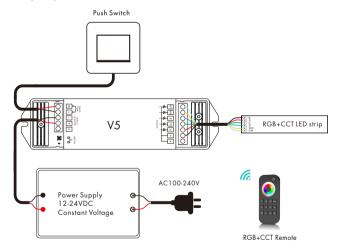
0.150kg

Mechanical Structures and Installations





Wiring Diagram



Note: Long press match key for 10s, RGB and CCT light can not be on at the same time. Long press match key for 15s, RGB and CCT light can be on at the same time. above operation will also restore the factory setting.

User Manual Ver 1.1.2

Dimming curve for RGB

Name

RGB fade in and out

Red fade in and out

Green fade in and out

Blue fade in and out

White fade in and out

Match Remote Control (two match ways)

End user can choose the suitable match/delete ways. Two options are offered for selection:

Use the controller's Match key

Match:

Short press match key, immediately press on/off key (single zone remote) or zone key (multiple zone remote) on the remote

The IED indicator fast flash a few times means match is successful

Delete.

Press and hold match key for 5s to delete all match. The IFD indicator fast flash a few times means all matched remotes were deleted

Use Power Restart

Match:

Switch off the power of the receiver, then switch on power,

Immediately short press on/off key (single zone remote) or zone key (multiple zone remote) 3 times on the remote. The light blinks 3 times means match is successful. Delete:

Switch off the power of the receiver, then switch on power. Repeat again.

Immediately short press on/off key (single zone remote) or zone key (multiple zone remote) 5 times on the remote. The light blinks 5 times means all matched remotes were deleted.

Color temperature smooth Dual color control

Dynamic mode list

Name

RGB jump

RGB smooth

6 color jump

Linear dual color tunina

6 color smooth

No.

3

4

CH4=Warm white LED

CH5=Cool white LED

Each channel can supply up to 120WI@24VI and white balance can be controlled as such:

Color temperature	Cool white	Neutral white	Warm white
Power distribution	CH4=0W,CH5=120W	CH4=120W,CH5=120W	CH4=120W,CH5=0W

Dimming curve for CCT

No.

6

8

Q

Available remote controller



1 zone remote









Light on/off fade time

Long press match key 5s, then short press match key 3 times, the light on/off time will be set to 3s, the indicator light blink 3 times. Long press match key 10s, restore factory default parameter. the light on/off time also restore to 0.5s.

Push Dim

Click	ON/OFF
Double Click	Change from color mode to tunable white mode and vice-versa
Long press(>1s) from OFF	If on color mode change rotation speed; If on tunable white mode color temperature UP/DOWN (turn off and turn on to return dimming)
Long press(>1s) from ON	If on color mode start/stop color rotation; If on tunable white mode dimming UP/DOWN

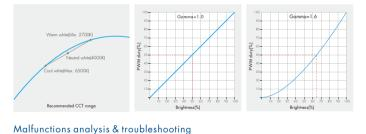
Color rotation:



We can select 4 rotation speed:

10 flash/s means 6 seconds color rotation

- 5 flash/s means 30 seconds color rotation 2 flash/s means 1 minute color rotation
- 1 flash/s means 6 minutes color rotation



Malfunctions	Causes	Troubleshooting
No light	No power. Wrong connection or insecure.	Check the power. Check the connection.
Wrong color	1. Wrong connection of R/G/B/WW/CW wires.	1. Reconnect R/G/B/WW/CW wires.
Uneven intensity between front and rear, with voltage drop	Output cable is too long. Wire diameter is too small. Overload beyond power supply capability. Overload beyond controller capability.	Reduce cable or loop supply. Change wider wire. Replace higher power supply. Add power repeater.
No response from the remote	The battery has no power. Beyond controllable distance. The controller did not match the remote.	Replace battery. Reduce remote distance. Rematch the remote.

User Manual Ver 1.1.2