RGB/CCT/Dimming 3 Channel LED RF Controller

Model No.: A-V3-L

3 Channels/Step-less dimming/Wireless remote control/Push Dim/Auto-transmitting/Synchronize/Multiple protection



Features

FC C CE RoHS MC IVD RED

- Match with RF 2.4G single zone or multiple zone single color, dual color and RGB/RGBW remote control.
- One RF controller accept up to 10 remote control.
- 4096 levels 0-100% dimming smoothly without any flash.
- When using with RGB light, built in 10 dynamic mode, include jump or gradual change style.
- Auto-transmitting function: Controller automatically transmit signal to another controller with 30m control distance.
- Synchronize on multiple number of controllers.
- Light on/off fade time 3s selectable.
- Connect with external push key to achieve on/off and 0-100% dimming function.
- Over-heat / Over-load / Short circuit protection, recover automatically.

Technical Parameters

Input and Output		Dimming data	
Input voltage	12-48VDC	Input signal	RF 2.4GHz
Input current	18.5A	Control distance	30m(Barrier
Output voltage	3 x (12-48)VDC	Dimming gray scale	4096 (2^1
Output current	3CH,6A/CH	Dimming range	0-100%
Output power	3 x (72-288)W	Dimming curve	Logarithmic
Output type	Constant voltage	PW/M Frequency	1000Hz (d
Safety and EMC			
EMC standard (EMC)	ETSI EN 301 489-1 V2.2.3	Warranty and Protect	ion
	ETSLENI 301 //80-17 V3 2 /		

2020

EMC standard (EMC)	ETSI EN 301 489-1 V2.2.3 ETSI EN 301 489-17 V3.2.4
Safety standard(LVD)	EN 62368-1:2020+A11:202
Radio Equipment(RED)	ETSI EN 300 328 V2.2.2
Certification	CE.EMC.IVD.RED

Ε	nvi	ron	me	nt

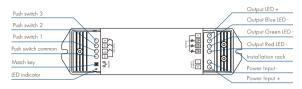
Operation temperature	Ta: -30°C ~ +55°C
Case temperature (Max.)	Tc:+85°C
IP rating	IP20

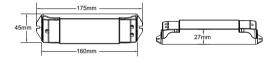
Dimming data	
Input signal	RF 2.4GHz + Push Dim
Control distance	30m(Barrier-free space)
Dimming gray scale	4096 (2^12) levels
Dimming range	0 - 100%
Dimming curve	Logarithmic
PWM Frequency	1000Hz (default)

Warranty and Protection			
Warranty	5 years		
Protection	Reverse polarity Over-heat Over-load Short circuit		

Weight	
Net weight	0.108kg
Gross weight	0.130kg

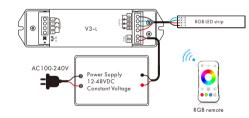
Mechanical Structures and Installations



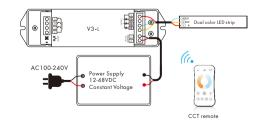


Wiring Diagram

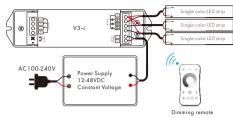
V3-L for RGB



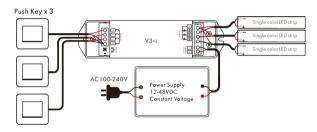
• V3-L for dual color



• V3-L for single color



• V3-L with three push key for 3 channel single color



Match Remote Control (two match ways)

End user can choose the suitable match/delete ways. Two options are offered for selection:

Use the controller's Match key

Match:

Short press match key, immediately press on/off key (single zone remote) or zone key (multiple zone remote) of the remote. The LED indicator fast flash a few times means match is successful.

Delete:

Press and hold match key for 5s to delete all match, The LED indicator fast flash a few times means all matched remotes were deleted.

Light on/off fade time

Long press match key 5s, then short press match key 3 times, the light on/off time will be set to 3s, the indicator light blink 3 times.

Long press match key 10s, restore factory default parameter, the light on/off time also restore to 0.5s.

Use Power Restart

Match:

Switch off the power of the receiver, then switch on power. Repeat again.

Immediately short press on/off key (single zone remote) or zone key (multiple zone remote) 3 times on the remote. The light blinks 3 times means match is successful. Delete:

Switch off the power of the receiver, then switch on power. Repeat again.

Immediately short press on/off key (single zone remote)

or zone key (multiple zone remote) 5 times on the remote. The light blinks 5 times means all matched remotes were deleted.

Push-Dim control

The 3 push key have 3 channel dimming function defaultly.

- Short press: Turn on or off each channel.
- Long press (1-6s): Press and hold to step-less dimming of each channel, With every other long press, the light level goes to the opposite direction.
- Dimming memory: Light returns to the previous dimming level when switched off and on again.

You also can long press push key and Match key at the same time to select 3 kinds light type, and each light type will have different push key function. Long press 1 key and Match key 2 seconds, set as 3 channel single color type (default). Long press 3 key and Match key 2 seconds, set as RCB type. at this time, if the light type has set as dual color or RCB, match remote will not change light type. If you want to cancel light type set, please long press Match key 10 seconds to restore factory setting.

	1 key	Short press turn on/off 1 channel, long press 1-6s dim up/down
Single color (3 CH)	2 key	Short press turn on/off 2 channel, long press 1-6s dim up/down
(o ch)	3 key	Short press turn on/off 3 channel, long press 1-6s dim up/down
	1 key	Short press turn on/off light, long press 1-6s dim up/down
Dual color	2 key	Short press 3 levels color temperature (WW, NW, CW), long press 1-6s color temperature up/down
	3 key	Unvalid
1 key Short press turn on/off light, long press 1-6s dim up/down		Short press turn on/off light, long press 1-6s dim up/down
RGB	2 key	Short press change dynamic mode, long press 2s to set speed (1-10 levels)
	3 key	Short press change static RGB color (24 levels), long press 1-6s adjust saturation

RGB dynamic mode list

No.	Name		Name
1	1 RGB jump		RGB fade in and out
2	2 RGB smooth		Red fade in and out
3	3 6 color jump		Green fade in and out
4 6 color smooth		9	Blue fade in and out
5	Yellow cyan purple smooth	10	White fade in and out

Malfunctions analysis & troubleshooting

Malfunctions	Causes	Troubleshooting
No light	 No power. Wrong connection or insecure. 	 Check the power. Check the connection.
Wrong color	1. Wrong connection of R/G/B wires.	1. Reconnect R/G/B wires.
Uneven intensity between front and rear,with voltage drop	 Output cable is too long. Wire diameter is too small. Overload beyond power supply capability. Overload beyond controller capability. 	 Reduce cable or loop supply. Change wider wire. Replace higher power supply. Add power repeater.
No response from the remote	 The battery has no power. Beyond controllable distance. The controller did not match the remote. 	 Replace battery. Reduce remote distance. Re-match the remote.